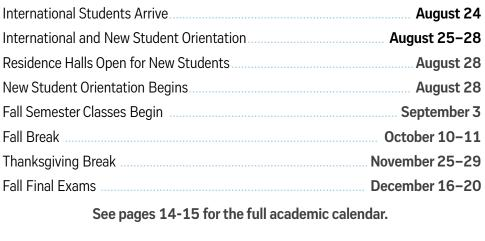


Quick Start Guide

Welcome to the Whitman Experience











From the Dean of Students

Welcome to the Whitman Community.

It's a word you'll hear a lot as a student at Whitman: community. Let me assure you, it's not something we take lightly. We want to help you build new bonds and find your people. That is why we are welcoming you to a place—a vibrant campus community—that connects you socially to others engaged in common learning and living pursuits.

You will encounter many kinds of communities while you are a student here. First and foremost, you'll find a supportive academic community—here to push you outside of your intellectual comfort zone. They will expand the way you think about the world and your place in it. The academic community includes your professors—a group of extraordinarily talented teachers whose time in the classroom is informed and enhanced by their ongoing scholarly and creative work. These remarkable scholars and artists are excited to share their passion for teaching and learning—and to support you while you stretch your mind.

There's also the community you develop with your fellow classmates. You'll build this community through your learning in our First Year Seminars. You'll craft it over study sessions, shared meals and research projects. While you and your classmates push each other academically, you'll also develop deep bonds. That's where our academic community becomes your social one.

You'll be part of a community of students who are excited about the world of ideas, topics, activities and causes. More than 100 different student organizations are waiting for you to join them. Your residence hall neighbors will become friends. Your professors will become mentors and confidants. Staff members across campus are allies, guiding you and offering resources to help you thrive and overcome any challenges you face.

This is an exciting time to think about the community you will join when you get here. It will shape you in ways you can't yet anticipate. And we know you will shape us, too. That's what community—and Whitman College—is all about.

Welcome to Whitman. Our Whitman. Your Whitman.

With gratitude, Kazi Joshua

Vice President for Student Affairs & Dean of Students

Mindset Moment

Enjoy the Journey. College is a time of exploration and discovery, so don't spend too much time worrying about the future or dwelling on the past. Instead, focus on being present and making the most of each day.



We're So Excited to Welcome You to Whitman College!

International & New Student Orientation

We are working hard to prepare an orientation program designed to give you an introduction to the academic and social culture of our campus and community.

You should be receiving Monday Emails from Dean Juli Dunn. These emails will help you prepare for your life at Whitman, as well as share updates about our orientation schedule and Fall semester. Your family will get emails over the summer to keep them up to date too.

Make sure to activate your Whitman email (see instructions on page 4), and check your account regularly so you don't miss these important updates.

Arrival & Check-in

International Students arrive on Aug. 24, 2024. Shuttles will be provided from the Walla Walla Airport and the Pasco/Tri-Cities Airport. See "Traveling to Walla Walla" on page 3.

You will be assigned temporary housing for the week of International Student Orientation, moving into your first-year residence hall on Wednesday, Aug. 28.

New Student Orientation

New Student Orientation will begin on the afternoon of Wednesday, Aug. 28, following move-in. The schedule will be available at **whitman.edu/orientation** later this summer. Learn more on page 18.



How to contact us.

If you have questions about orientation or traveling to Walla Walla, please contact International Student and Scholar Services.

Greg Lecki

Director of International Student and Scholar Support Services

leckige@whitman.edu

+1-509-527-5005

Laura L. Cummings

Assistant Director of International Student and Scholar Support Services

cumminll@whitman.edu

+1-509-527-5255



whitman.edu/international-services

Your To-Do List

Look for weekly emails from Dean Juli Dunn every Monday until classes begin. The New Student Orientation schedule will be posted at whitman.edu/orientation as soon as it is available.

HIMAN

Items You Must Complete

By June 15 FIRST: ACTIVATE your Whitman email: whit.mn/acct-this gives you access to my.whitman.edu COMPLETE your Housing Preferences Questionnaire, if you haven't already. In August, you'll receive your residence hall and room assignment in your Whitman email, as well as in the mail. SUBMIT your name pronunciation recording. Check your Whitman email for instructions. SUBMIT your photo for your Whitman ID. Check your Whitman email for instructions. COMPLETE the Online Advising Questionnaire: whit.mn/pmag To log in, use your Whitman username δ password. You received it when you activated your email account. REVIEW options for the First Year Seminar learning communities in your Whitman email. By June 20 SUBMIT your preferred First Year Seminar learning communities. By July 1 SUBMIT your College-Level Credit Earned During High School Form. To earn credit for Running Start or other dual enrollment courses or for scores on AP, IB or A-Level exams you will need to complete this form at whit.mn/checkin (see page 10). SUBMIT your Transfer Credit Eligibility Form. Students transferring to Whitman from another college/university need to complete this form online: whit.mn/tcred (see page 10).

-	ST International Baccalaureate send IB certificates to a (if applicable).
Preventi	ETE AlcoholEd, Sexual Assault Prevention, and Hazing on trainings. You will receive links to the programs Whitman email in June.
By July	15
☐ COMPL	ETE your student check-in:
whit.mr	n/checkin (available after June 15).
	ST your final high school or college transcripts from ous institutions be sent to the Office of Admission.
	ETE any applicable placement test, such as calculus, ry and/or languages: whit.mn/place (see page 12).
	ETE your profile in Handshake, our job and internship : whit.mn/handshake
Payment StuAcct	DER your payment options. If you are requesting a Deferred the Plan contract for Fall 2024, send your request to @whitman.edu . Learn more about payment options and online payments at whit.mn/StuAcct
By July	31
	ETE the Race, Power and Privilege online training. You will a link in your Whitman email.
☐ COMPL	ETE your Summer Writing Assessment (see page 11).
By Aug.	15
•	rr bill for the 2024 Fall Semester. View your Student s balance at my.whitman.edu

Traveling to Walla Walla

REQUEST College Board send AP reports to Whitman

(if applicable).

There are two airports within an hour of campus. Walla Walla airport (AWL) is 10 minutes from campus. Pasco/Tri-Cities airport (PSC) is one hour from the college. Whitman airport shuttles from AWL and PSC will be provided on Aug. 24 only. Should you arrive in Pasco on a day other than Aug. 24, check the Eastbound service to Walla Walla provided by Grapeline bus (grapeline.us). Uber/Taxi will cost over \$100.

Important: The Seattle airport is a 4+ hour drive from Walla Walla. Whitman does not provide shuttle services from Seattle.

We encourage family members to arrange transportation and housing in advance. Students will be very busy during orientation. We encourage visits during academic breaks or holidays.

If you have questions about traveling to Walla Walla or your orientation experience, contact Greg Lecki at Leckige@whitman.edu or +1-509-527-5005.

Getting Started

A key step to being a student at Whitman is activating your Whitman account and email. This will ensure you receive timely updates and can access all required forms through **myWhitman.edu**

- Go to whit.mn/acct
- Read through the Acceptable Use Policy.
- Enter your first name, last name and Whitman ID number (also known as your WID#) in the boxes provided. Your ID number was emailed to you in your first Monday email from Dean Dunn.
- Write down the username and temporary password.
 IMPORTANT TIP: Once you go past the screen with your username and password, you cannot return to this screen. Please write it down.
- Olick the given link to change your initial password.

Your new password must:

- Be at least 8 characters long
- Contain at least one lowercase letter, one uppercase letter and one number or symbol

Note: No one else can access your password. If you forget it, email helpdesk@whitman.edu to have it reset.



Whitman's email system, Whitmail, is run by the Google platform. You can access your email, Google Drive and Google Apps through the Whitmail system.

TO LOG IN:

- Go to whitmail.whitman.edu
- O Log in with the Whitman username and password you set.

A security note: Technology Services (WCTS) will send notices to setup our multi-factor authentication service (Duo) on your Whitman account.

Create Your Student ID

Please activate your account by June 15—along with these additional steps:

- 1. Activate your account at whit.mn/acct (See above).
- Upload a photo to be used on your student ID. See photo requirements and tips at whitman.edu/student-ids
- Make a recording of the accurate pronunciation of your name and upload it to your account.

Check for instructions in your Whitman email regarding the photo upload and name pronunciation.

Need Assistance?

During the school year, the WCTS Help Desk is open Monday through Friday, from 8 a.m. to 5 p.m. Summer hours may vary.

- O Call: 509-527-4976
- Email: helpdesk@whitman.edu
- Online: **kb.whitman.edu** to search our Knowledge Base
- O Get more tech tips for new students at whit.mn/tech-tips





Free Software

All students receive a free copy of Microsoft 365 Suite, including Word, Excel and PowerPoint. Go to portal.office.com and log in with your Whitman email address and password to download your free software.



Your New Home

During your time at Whitman, you'll meet people from diverse backgrounds who will help you to grow intellectually and emotionally. And you'll make lifelong friends in the process.

Our residence halls are more than a group of students living together—they are a community. Your hall section is led by a resident assistant (RA), who is a student like you. RAs plan section events and gatherings to ease your transition to college and help connect all the students living in your area. Each hall also has a resident director (your RD) or a community director (CD), both of which are professional staff members who live and work in the hall to support students.

Meal Plans

Our food service is provided by Bon Appétit. You can learn more about our on-campus dining options, view menus and read about our Flex Dollars meal plans at **whit.mn/meals**

Housing Assignments

You will receive information about on-campus room assignments in **early August**. If you haven't filled out your housing questionnaire, please do so as soon as possible. You can access the form at **engage.whitman.edu/account/login**. This information is required to complete room assignments.

In August, look in your email and mailbox for a letter containing information on your residence hall (and roommate, if applicable).

Mailing Services

You will be assigned a mailbox at the post office in the Reid Campus Center when you arrive, but your mailbox number does not need to be included in your address.

If you need to send boxes to Whitman ahead of your arrival, please ship them using the address shown below. Please do not ship items more than two weeks before the beginning of the semester. You can pick up your packages on Move-In Day (Aug. 28) at Reid Campus Center.

Your Mailing Address

Your mailing address while enrolled at Whitman is:

Your Name Whitman College 280 Boyer Ave. Walla Walla, WA 99362

Will You Need a Car?

Whitman does not recommend students bring cars to campus. Most students find they don't need them. Parking is also limited. Campus is within walking distance to downtown, a grocery store, restaurants and coffee shops.

Walla Walla has affordable public transit and is bike- and pedestrian-friendly. The college offers a free bike share program and has an on-campus bike repair shop. There are ride-sharing services in town—to catch a ride from our local airport, for example. And the college coordinates bus services to Seattle and Portland and the Walla Walla and Pasco airports during academic breaks. The Grape Line Shuttle also offers service to the Pasco airport. These options also align with Whitman's commitment to sustainability. For more information, visit whitman.edu/transportation

Breaks & Buses!

Whitman will provide shuttle service for key breaks during the 2024–2025 academic year to Seattle, Portland, the Pasco Airport (PSC) and Walla Walla (ALW).



Learn more!





Things we provide

- Bed, with extra-long twin mattress (80 inches). Beds in Prentiss Hall are standard twin size.
- Mattress cover
- Desk and chair
- Wardrobe with storage/shelving
- · Chest of drawers
- Window blinds
- Bulletin board
- Whitman Wi-Fi
- Ethernet port for wired internet connections

Things you'll likely want

- Bedding (pillows, extra-long twin sheets, blankets, bedspread)
- Bath and hand towels
- Hangers
- Study lamp—lamps are provided in Jewett Hall
- Wastebasket
- · Laundry basket and detergent
- · Small fan

Things you may want

- Dishes, silverware, mugs
- Disinfectant wipes
- · Hand sanitizer
- Ethernet cable and adapter for your computer
- Flame-retardant decorations
- A mini fridge: Refrigerators are available for rent for \$80 a year. To reserve one, fill out the form at whit.mn/fridge.

Things NOT to bring

- Halogen lamps
- Weapons, including firearms
- Pets (fish are OK)
- Furniture, such as a bed or desk
- Double-sided sticky tape or squares
- Full-size appliances—all section lounges have kitchenettes

Tech tips

We highly recommend you have a computer and a few related items for your Whitman education. For more specifics, go to whit.mn/tech-tips

Take a look around!

• 360-degree room tours • Photo galleries • Amenities lists

whitman.edu/residence-halls -

Ouestions?



509-527-5297





Advising & Registration



In preparation for Fall 2024 registration, you'll have a virtual one-on-one meeting with an advisor to discuss classes and requirements. For advising tips and information, visit whitman.edu/advising or use the QR code below.

First Year Seminars. You will receive information about the required First Year Seminars and descriptions of the different learning communities on Monday, June 10. You will need to submit your four preferred learning communities by the following Thursday, June 20. You will learn which course you have been assigned to in July.

Summer Registration Assistance and Pre-Major Advising: First-year students will begin planning their course schedules in a virtual meeting with a "Summer Registration Assistant" by early August. Students will finalize their Fall 2024 schedules with pre-major advisors during New Student Orientation.

Class Registration. Stay tuned for more detailed information on how to register for classes. In the meantime, check your Whitman email regularly and explore the my.Whitman.edu. We'll walk you through the registration process later this summer.

Group Advising Session. First-year students will attend Group Advising with Dean Dunn to discuss distribution requirements, registration and expectations around academic integrity. Group advising is required for all first-year and transfer students during opening week.

advicing



Have questions about registration?

The Registrar's Office and Dean Dunn are available to provide answers to your questions about registration, course selection and advising.

Registrar's Office

+1-509-527-5983 Phone +1-509-522-4431 Fax registrar@whitman.edu Email Online whitman.edu/registrar

Pre-Major Advising

+1-509-522-4403 Phone Email dunnil@whitman.edu Online whitman.edu/advising



Off to a Great Academic Start! First Year Seminars

The First Year Seminars—Exploring Complex Questions (GENS 175) and Making Powerful Arguments (GENS 176)—combine a Fall course that emphasizes inquiry, interdisciplinary exploration and intellectual community with a spring seminar that features in-depth investigation of a focused topic. Both seminars will help you improve the reading, writing and discussion skills you will rely on throughout your time at Whitman. Course descriptions for Fall seminars will be sent to you over the summer. We will do our best to assign you based on

Transfer students with fewer than 58 credits will take GENS 175 but may receive equivalent credit for GENS 176 for a comparable course taken at another institution.

Academic Success Starts Here

We believe a liberal arts education meets two important objectives: preparation for intelligent living and for a successful career. Regardless of your major, your Whitman education will help you develop the ability to think critically and analyze complex issues.

How you plan your academic coursework while at Whitman supports those objectives. We have multiple resources available to help you be successful:

explore the catalog!



Whitman College Catalog—The

catalog is the primary source of information about current courses, general college policies, and requirements for graduation, majors and special programs. You can explore the current catalog at catalog.whitman.edu

When the time to register for classes gets closer—in August—you can search classes, including days and times in **my.whitman.edu**

Like the catalog, you can begin to look around, check out course offerings for Fall 2024 and beyond, and start thinking about your academic plan.

Pre-Major Advising—As an incoming student, you will be assigned a pre-major advisor who will help you plan your academic coursework. This will be your advisor until you declare a major, usually Spring semester of your sophomore year. After that, you will select an advisor from your major department.

Pre-Health, Pre-Law & Pre-Education Advising—

Whitman offers specialized advising for students interested in going into the health, law or education fields. These advisors can help you plan coursework and select a major that will assist you in your long-term goals.





Transfer Credit

All transfer credit is evaluated on a course-by-course basis. Transfer credit includes courses taken at any college or university. If you have completed or are planning to complete any college coursework prior to starting classes at Whitman, you must request that your previous institution send an official transcript of all your previous college or university coursework directly to the Whitman Registrar's Office as soon as possible. You will also need to complete and electronically submit a Transfer Credit Eligibility

Form, located online at whit.mn/tcred

After your official transcript(s) is evaluated, you will be given a Transfer Equivalency Report. Learn more at whitman.edu/registrar





Summer Writing Assessment



All new Whitman students are expected to complete the Summer Writing Assessment online as part of the registration process. Students compose a 250-word writing sample in response to a prompt, and Whitman writing faculty review each sample—at least twice—in a blind evaluation process. The writing assessment is available in July, and once you begin, you'll have up to 24 hours to consider the prompt, write, revise, proofread and submit. Plan ahead and give yourself focused time for this important activity!

You've been admitted to Whitman, so we recognize that you're already a capable writer. The assessment's goal is to determine how each student will fulfill the college's requirement in writing proficiency in a manner that best prepares them to write skillfully at the college level. Some students will have transfer or equivalency credit that fulfills this college requirement. Many students will join the Writing Program of the Rhetoric, Writing, and Public Discourse (RWPD) department by enrolling in RWPD 170.

RWPD 170 supports new students and strengthens their writing skills for success across Whitman's academic programs. Students will join an award-winning program taught by faculty dedicated to teaching, writing, student

relationships, and first-year students in particular. Historical data shows students who take RWPD 170 double their improvement in college-level writing skills in comparison with students who do not take RWPD 170.

Students who do not complete the Summer Writing Assessment will be designated as not having started the College's requirement in writing proficiency.

Center for Writing & Speaking

The Center for Writing and Speaking (COWS) offers support for all students at Whitman College. COWS offers trained student tutors, writing workshops and one-on-one consultations on writing and speaking.

COWS is available to help you along every step of the writing process—from brainstorming to polishing. You can find COWS in Olin Hall, Room 191. Drop in or make an appointment. Learn more at whitman.edu/cows

The college supports writing in a variety of ways. Some courses across the college employ writing fellows who support instruction in writing, and the Department of Rhetoric, Writing, and Public Discourse offers coursework at all levels.

Instructions for the Summer Writing Assessment will be sent to your Whitman email.





If you are interested in taking calculus, chemistry and foreign language courses, you are advised to take a placement exam in order to register for the correct course. These tests are available online and should be taken by July 15. You'll have access to these exams at whit.mn/place

Chemistry

The Chemistry Department has three tracks of introductory chemistry; which track you pursue depends on your interests and experience. Tracks 1 and 2 are for students who are considering a major in biology, chemistry, BBMB (Biochemistry, Biophysics and Molecular Biology), BB&C (Brain, Behavior, and Cognition), geology or pursuing a health career and in most cases, should be started in your first year. Note that for students considering a geology major only one semester of an introductory course with lab from either Track 1 or 2 is recommended and this need not be in your first year. (See details about the tracks below.) *The chemistry placement tool is required for all students planning on starting either Track 1 or 2 in their first year.*

The third track is for students who are not considering majors in any of the above programs. These students do not need to take chemistry in their first semester and do not need to take the placement tool.

If you have any questions, contact Associate Professor Nate Boland at **bolandne@whitman.edu** or **+1-509-527-5906**, or Associate Professor Dalia Biswas at **rohksad@whitman.edu** or **+1-509-527-5953**.

AP and IB Credit—If you received a score of 4 or 5 on the AP Chemistry exam or a score of 5, 6 or 7 on the IB Chemistry exam,

you will receive three credits of General Chemistry (CHEM 125) after Whitman College receives your exam report. Students cannot earn credit toward the CHEM 135 lab. All students, even those with AP or IB chemistry credit, are required to complete the chemistry placement test.

Track 1—Introductory courses review foundational knowledge covered in a typical high school chemistry course, but in more depth, and introduce advanced concepts required for students majoring in a science discipline.

- CHEM 111— Problem-Solving in Chemistry. This class is a corequisite for CHEM 125, depending on your placement score.
- CHEM 125 and 126—General Chemistry I and II
- O CHEM 135 and 136—General Chemistry Lab I and II

Track 2—Advanced general chemistry with lab (CHEM 140) is an accelerated one-semester course covering introductory general chemistry concepts in greater detail and at a faster pace while building on the background material learned in high school. This course also introduces advanced topics not covered in our regular general chemistry sequence in Track 2.

• CHEM 140—Advanced General Chemistry Lecture and Lab

Track 3—These introductory courses are intended for students not majoring in the sciences to fulfill the science and the quantitative analysis distribution requirement. They introduce chemistry concepts in the context of applied disciplines. You may take either course for credit, but not both.

- O CHEM 100—Introduction to Environmental Chemistry
- CHEM 102—The Chemistry of Art

Calculus

You can access the calculus placement exam at whit.mn/place. Most calculus exams given at Whitman limit the use of calculators, so your placement exam will be most accurate if you do not use a calculator. The exam will help you and our faculty determine which of the following courses will best suit you:

- MATH124—Introduction to Calculus—This is the appropriate course for students who have not taken precalculus and are interested in a major requiring one or more calculus courses. The material is presented in a way that introduces the ideas of precalculus alongside the ideas of Calculus I. Students successfully completing this course will be ready for Calculus II.
- MATH 125—Calculus I—This is the appropriate course for students who have never taken calculus and are interested in a major requiring one or more calculus courses. It is important that the student have a good background in precalculus skills as very little review of prerequisite material is provided.
- MATH 126—Calculus II—Most students who earned a 4 or 5 on the Calculus AB exam are successful in this course. You will earn three credits on your transcript from your AP exam. Some of the topics in Math 126 on integration will be familiar, but most of the material on sequences and series will be new
- MATH 225—Calculus III—If you earned a 4 or 5 on the Calculus BC exam, you should enroll in this course. You will earn six credits on your transcript from your AP exam. Students who earned a 4 or 5 on the Calculus AB exam can take the placement exam to see if they are ready for MATH 225. If you start in Math 225 you will receive only three credits on your transcript from the AP exam. However, successful completion of Math 225 means you do not need to have credit for MATH 126 on your transcript.

The results of your placement test are not binding. You may choose to enroll in a lower-level calculus course if you do not feel prepared for Calculus II or Calculus III, but then you will not be awarded the corresponding AP credit on your transcript. You must submit a decision to the Whitman Registrar's Office via your Whitman email account.

If you are unsure which course is best for you after the placement exam, contact Associate Professor and Chair of Mathematics Doug Hundley at hundledr@whitman.edu

If, after the first week or so of classes, you decide a different level of calculus is better suited for you, you may change sections during the standard add/drop period.

Foreign Languages

Whitman College offers courses in Chinese, French, German, Classical Greek, Japanese, Latin and Spanish, with majors in Chinese, Classics and Classical Studies, French and Francophone Studies, German Studies, Hispanic Studies, Japanese, and South Asian and Middle Eastern Studies, as well as minors in each of these areas.

Students who have studied French, German, Japanese or Spanish must take a placement test before enrolling in a course in that language. It is not necessary to take the placement test if you are beginning a foreign language you have not previously studied. Activate your Whitman account and then go to whit.mn/place to access the online assessment. Students who need to take the Japanese placement exam should contact Associate Professor Yuki Shigeto at shigety@whitman.edu

Students who need to determine placement for Latin or Greek should contact Associate Professor Kate Shea **sheakj@whitman.edu**

If you have questions or need assistance selecting the correct language course, contact:

Chinese	Associate Professor Donghui He	hed@whitman.edu	+1-509-527-5891
Latin or Greek	Associate Professor Kate Shea	sheakj@whitman.edu	+1-509-527-5894
French	Professor Jack Iverson	iversojr@whitman.edu	+1-509-526-4750
German	Lecturer of German Studies Rob Mottram	mottramr@whitman.edu	+1-509-527-5129
Hispanic Studies	Assistant Professor Aarón Aguilar-Ramírez	aguilaa2@whitman.edu	+1-509-527-4988
Japanese	Associate Professor Yuki Shigeto	shigety@whitman.edu	+1-509-527-5785

Whitman Semester | Fall 2024

	Monday	Tuesday	Wednesday	Thursday	Friday	Saturday	Sunday
	SEPT 2	3	4	5	6	7	8
Week 1	Add/Drop Period Begins	First Day of Classes					
	9	10	11	12	13	14	15
Week 2					Registration/ Add Period Ends		
	16	17	18	19	20	21	22
Week 3							
	23	24	25	26	27	28	29
Week 4	Student Spring '24 Incomplete Grade Deadline						
	30	OCT 1	2	3	4	5	6
Week 5	September Graduation						
	7	8	9	10	11	12	13
Week 6				Fall I	3reak		
	14	15	16	17	18	19	20
Week 7	Honors Apps due to Dept for Spring 2025		Last Day to Drop Without Record				
	21	22	23	24	25	26	27
Week 8			Official Mid-Semester	Academic Concern Reports Due 10 a.m.		Family Weekend	
	28	29	30	31	NOV 1	2	3
Week 9							
	4	5	6	7	8	9	10
Week 10	Pass/D/Fail Period Begins			Spring 2025 Preregistration Begins	Last Day To Withdraw From Classes With a W grade		
	11	12	13	14	15	16	17
Week 11		Spring 2025 Preregistration Ends					
	18	19	20	21	22	23	24
Week 12			Graduation Forms Due for May/Sept. '25 Grads				
	25	26	27	28	29	30	DEC 1
	Thanksgiving Break						
	2	3	4	5	6	7	8
Week 13							
	9	10	11	12	13	14	15
Week 14					Last Day of Classes; Last Day To Pass/D/Fail	Reading Day	Reading Day
	16 17 18 19 20				21	22	
Week 15		Finals	Week		End of Semester	Residence Halls Close at Noon	

Whitman Semester | Spring 2025

			- , p	-6			
	Monday	Tuesday	Wednesday	Thursday	Friday	Saturday	Sunday
	JAN 20	21	22	23	24	25	26
Week 1	MLK Day Holiday; Add/ Drop Period Begins	First Day of Classes					
Week 2	27	28	29	30	31 Registration/ Add Period Ends	FEB 1	2
Week 3	3	4	5	6	7	8	9
Week 4	10 Student Fall '24	11	12	13	14	15	16
	17	18	19	20	21	22	23
Week 5	Presidents Day			Power & Privilege Symposium			
Week 6	24	25	26	Graduation Forms Due for Dec. '25 Grads	Honors Apps Due to Dept for FA24; Drop w/o Record Ends	MARCH 1	2
Week 7	3	4	5	6	7 Official Mid-Semester	8	9
Week 8	10 Academic Concern Reports Due 10 a.m.	11	12	13	14	15 Residence Halls Close	16
	17	18	19	20	21	22	23
				Spring Break			
	24	25	26	27	28	29	30
			Spring Break				Residence Halls Reopen
Week 9	31	APRIL 1	2	3	4	5	6
Week 10	7 Pass/D/Fail Period Begins	8	9	10	11 Last Day To Withdraw From Classes With a W Grade	12	13
Week 11	14	15 Undergraduate Conference	16	17	18	19	20
Week 12	21	22	23	24	25 Fall 2025 Preregistration Begins	26	27
Week 13	28	29 Fall 2025 Preregistration Ends	30	MAY 1	2	3	4
Week 14	5	6	7	8	9	10	11
	12	13	14	15	16	17	18
Week 15	Last Day of Classes; Last Day To Pass/D/Fail	Reading Day	Reading Day		Final E		
	19	20	21	22	23	24	25
Week 16	Final Exams	End of Semester			Residence Halls Close at 5 p.m.		Commencement

Whitman Lingo

Whitties often use words, acronyms, shorthand or slang that are part of our shared culture. Here are a few you might hear around campus.

ARC (Pronunciation: "ark")

Academic Resource Center is the home of academic counseling, tutoring services and disability services. It is the place to go for academic support.

Ank

Ankeny Field is the gorgeous green field at the heart of campus—a place for playing, studying and hanging out with friends.

ASWC (Pronunciation: "az wack")

Associated Students of Whitman College.

ASWC represents student interests on campus, sponsors all-campus programming, and funds student organizations. The Student Activities office advises and supports ASWC in its efforts.

BFFC

Baker Ferguson Fitness Center—where to go for a cardio or weight workout. Also found at BFFC: Harvey Pool, which is home to Whitman's varsity swim team.

CCEC

The Career and Community Engagement

Center is located on the top floor of Reid Campus Center. It's where to go for career coaching, campus jobs, internships and more!

Cleve

Cleveland Commons. It's Whitman's ultramodern dining hall. Hungry? Love a latte? From smash burgers to sushi to smoothies, Cleve has your cravings covered.

COWS

The Center for Writing and Speaking. Staffed with peer tutors, this is a great place to get help on a writing or speaking assignment.

GAC (Pronunciation: "gack")

The Glover Alston Intercultural Center. It's home to affinity clubs, club meeting spaces, a big community kitchen, the food pantry and clothing closet.

IHC

Interest House Community. Each Interest House is home to 4-10 students and is centered around a theme such as a language or interest.

J-Cat

Jewett Café—an indoor gathering and study space between Jewett Hall and Lyman House. Get grab-and-go breakfast and lunch, as well as coffee from a local roaster.

K-Dub

KWCW 90.5 FM—Whitman's own radio station. The K-Dub office and studio is on the mezzanine level of Reid Campus Center.

Lakum Duckum

A Whitman hot spot along Boyer Ave. This geothermal spring has its own raft of ducks.

Mem

Memorial Building, home to many administrative offices. You can't miss it—the big clock tower, the bells ringing on the hour.

Narnia

A wild and wooded study nook near Whitman's Office of Admission, Penrose House—not to be confused with Penrose Library (campus's top stop for scholars).

OP

Outdoor Program. The OP offers weekend trips, adventures and courses throughout the school year. It also includes the Climbing Center at Sherwood Center, as well as a Rental Shop (in the basement of Reid Campus Center) where students and others can rent or purchase outdoor equipment.

OWLs

Opening Week Leaders. This enthusiastic team of nearly 50 returning students will help you get your feet underneath you during Opening Week.

ORC

The Queer Resource Center is a space for students, staff and faculty who identify as Two-Spirit LGBTQIA+.

RAs

Resident Assistants. Students who live in a residence hall and supervise a section of students.

Reid (RCC)

The Reid Campus Center is a go-to place for student activities and resources. Pick up your mail, find a cozy spot to study, check out the bookstore, get a coffee or soft serve, visit the career center or just meet up with friends.

RDs

Resident Directors. These staff members, often recent college graduates, live in a residence hall and supervise student staff.

SRs

Senior Resident. An RA in a first-year hall with additional responsibilities.

STEM Hub

An area in the Hall of Science for student learning and collaboration—tutoring, advising, study groups, etc.

WCTS

Whitman College Technology Services offers help by phone and email—and you can also stop by their Help Desk in-person.

WEB (Pronunciation: "web")

Whitman Events Board is a volunteer-driven student committee which brings a diverse and dynamic selection of events to campus, from speakers to musical performances to campus favorites such as Outdoor Movie Night.

Whitties (Pronunciation: "wit-ees")

A friendly and familiar way to refer to Whitman students and alumni.

The Wire

The college newspaper, written and produced by an all-student staff.



Fail Forward. Mistakes are inevitable, but they're also valuable learning experiences. View setbacks as stepping stones on the path to success.

Know Before You Go

Virtual Orientation Chats With Dean Dunn and Friends

Bring your questions and learn about everything Whitman. You'll come to campus in the fall with all the details you need!

Get the link to join and find the recordings at whitman.edu/julichats

Residence Life & Housing	June 6
Advising & Registration	June 13
Our Career & Community Engagement Center	June 20
Academic Open Houses	June 27
Student Clubs & Organizations	July 11
Off-Campus Studies	July 18
Health, Safety & Wellness	July 25
Outdoor Programs, Recreation and Athletics	August 1
Academic Open Houses	August 8
Academic Support	August 15
Opening Week Preview	August 22

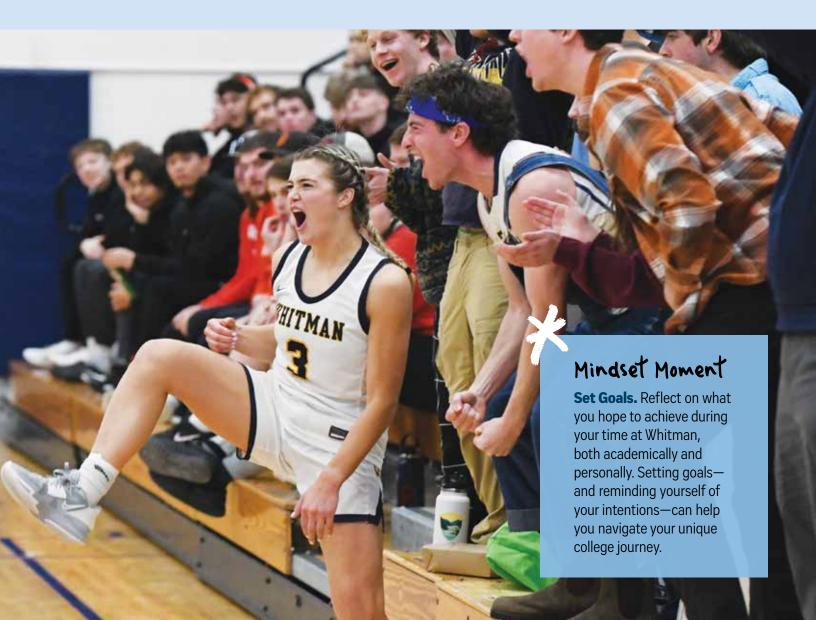


Finding Belonging at Whitman

We're committed to a culture where all our talented, amazing students can participate fully and experience a genuine sense of belonging.



Learn more about our pursuit of inclusive excellence!!



AUGUST 28-SEPTEMBER 2

Fall Orientation 2024

First day. First week. First of many amazing times ahead.

We're planning quite a kickoff for your Whitman experience. You'll explore Whitman, meet new people, have some fun—all while learning about campus resources, student clubs and more!

Stay tuned for more details on in-person orientation in Walla Walla, as well as virtual orientation components you will complete over the summer. It will all be in Juli's Monday emails. (See page 3.)

OWLS-Your Opening Week Leaders

Whoooooo's excited to meet you?! Your OWL.

We've recruited a group of enthusiastic and wise Whitties—who have been in your place—to be with you on your first week journey. They'll lead small groups of new students during orientation, and be a friendly face and helpful resource along the way.

Your OWL will be in contact with you later in the summer.











STUDENT LIFE

Explore & Join

Endless Possibilities

At Whitman, you'll find so many ways to get involved, including interest and affinity clubs, club sports, community service programs and so much more!

The cultural, social, recreational and educational programs supported and developed by the Student Activities Office are designed to create a positive learning experience that provides opportunities for students to engage in activities that enrich the value of their education.

Student club and government leaders develop leadership skills that empower them to advocate for their needs and interests. The Student Activities Team works with students to form new organizations and keep current organizations vital, and serves as the advisors to the Associated Students of Whitman College (ASWC), Whitman Events Board and other clubs on campus.

Sorority & Fraternity Life

In true Whittie fashion, our members are involved and are great students. Each organization has a faculty or staff member serving as an on-campus advisor and mentor. Whitman sorority and fraternity members perform community service and donate to causes that make a difference in the world. You'll have opportunities to develop as a leader. Our organizations structure our leadership teams on real-world business, providing you with opportunities to supervise teams and committees and interact with headquarters and advisors. Heart-to-hearts and late-night conversations are some of the best perks of membership. You'll make friends who will have your back when things get tough—during your college years and decades beyond.

Mindset Moment

Embrace Diversity. Whitman is a wonderful melting pot of cultures, backgrounds and perspectives. Seek out opportunities to learn from those who are different from yourself.



BIPOC (Black, Indigenous, People of Color) Club on a hike near Wallula Gap.

Debate & Forensics

Debate will change the way you see the world and engage with it. Debate is a place where we find a home and a social circle, a place where you'll learn to respectfully discuss ideas while building community.

Whitman College's Debate and Forensics Team is among the most successful collegiate forensic programs in the country. For more than two decades, Whitman has advanced to elimination rounds in more than 90% of their tournaments. As a team member, you will focus on critical literature, parliamentary case writing and current events. Your team will engage in strategy sessions and practice debates while helping you expand your debating skills. You'll have opportunities to travel to regional and national tournaments, and test yourself against the highest quality competition. At the interscholastic level, you may compete in Parliamentary debate, Public Forum Debate, International Parliamentary Debate Association, as well all American Forensics Association events.

Outdoor Program

Whether you're a curious newbie or an avid adventurer, the Outdoor Program (OP) offers something for everyone. With a state-of-the-art climbing center, a full schedule of weekend trips and for-credit courses, the OP provides countless opportunities to discover a new enthusiasm for outdoor recreation or to hone your skills in an activity you're already passionate about.

The Outdoor Program runs trips most weekends throughout the school year. Open to all Whitman students, most OP trips are designed for beginners with little to no experience, but a small portion of trips are for intermediate or advanced levels. Activities include kayaking, hiking, mountain biking, climbing, rafting, skiing, snow-shoeing, ice climbing and more!

Intramural Sports

One of the largest student-run programs on campus, Whitman's Intramural Sports offers nearly a dozen different sports throughout the school year, everything from basketball to dodgeball, cornhole to table tennis, spike ball to sand volleyball. We hope you'll join the fun! The success of Whitman's intramural sports programs and the friendly yet competitive spirit of our intramural teams are examples of the powerful sense of community on the Whitman campus.



Something for everyone!

The Student Activities Fair will showcase the 100+ student clubs and organizations and will be held on the Monday before classes: Sept. 2, 2024.





STUDENT RESOURCES

Support Around Every Corner

While you're a student at Whitman, you'll have a team of faculty, staff and other students who are dedicated to your success. You'll meet many of these people during orientation events. We encourage you to make the most of your time at Whitman and the many resources available to you.

Academic Resource Center (ARC)

The ARC is here to help you succeed academically. ARC assists students with peer tutoring and academic coaching—as well as any needed accommodations (see Disability Support Services below).

Center for Writing and Speaking (COWS)

COWS assists with writing and speaking assignments at any stage of the process. Learn more on page 11.

Disability Support Services

Whitman is committed to making our campus, classes and activities accessible to all students, including those with physical, medical, learning and psychological disabilities.

If you need accommodations—whether in academics, residence life or around campus—you can get in touch with the ARC at arc@whitman.edu or +1-509-527-5213 before arriving on campus. This helps us provide the best support to students. Learn more at whit.mn/dss



Stay Curious. Keep that sense of wonder alive! Approach each class with curiosity and a hunger for knowledge. You'll be amazed at what you can learn when you maintain an open mind.

Career & Community Engagement Center (CCEC)

The CCEC will be there for you every step of the way—from your first year to your first career.

Career Development: Provides career coaching, resume and cover letter assistance, job and internship search support, graduate school search and application support, interview preparation, networking and mentoring opportunities.

Your Own Career Coach!

The CCEC oversees our innovative Career Coaching program. You have plenty of time to connect, but you should have already received your Career Coach's name in your email.

Community Engagement Programs: Connects students with volunteer, leadership and fellowship opportunities in local community partners and schools.


Fellowship & Grant Support: Provides advising for students and alumni curious about and pursuing national and global fellowships and awards.

Health & Counseling Centers

Welty Student Health Center and our Counseling Center provide on-campus services for students. Learn more on pages 24-25.

Penrose Library

The library staff offers research assistance to students—helping them access a wealth of books, journals, databases and other academic resources. You'll also find plenty of great study spots from quiet rooms to collaborative spaces.



Health & Wellness Services

The college recognizes mental and physical health as essential to student learning. The Welty Student Health and Counseling Centers, conveniently located on campus at the intersection of Boyer Avenue and Merriam Street, offer primary health care and counseling services. While housed in the same area, the services each area offers, as well as staff and hours of operations, are different.

Welty Student Health Center

The Health Center is staffed by registered nurses and medical providers on weekdays for medical evaluation and treatment.

To ensure the most effective health service, please complete the Welty Student Health Form online at **whit.mn/checkin** by July 15, 2024.

WHAT TO KNOW ABOUT VACCINATIONS

Whitman requires you to provide evidence you received two doses of Mumps, Measles and Rubella (MMR) after your first birthday, to answer the TB risk questions below, and to provide information about health insurance. Other health information and vaccine dates help us provide more effective care.

Meningococcal vaccination is highly recommended for college students. Learn more: doh.wa.gov/YouAndYourFamily/Immunization/CollegeStudents

In addition, Whitman students, faculty and staff are strongly encouraged to remain up to date on their COVID-19, seasonal influenza and routine health vaccinations.

The Health Center will continue to provide free symptomatic COVID-19 testing and masks, and faculty and staff may still require masks in their classes or office spaces.

Tuberculosis Screening—If you answer yes to any of the following questions, you will be required to have an additional tuberculosis screening. This blood test is conducted at the Welty Student Health Center during orientation activities.

- Have you ever had a positive tuberculosis skin or blood test?
- Were you born in or had frequent prolonged visits to any of these continents: Central America, South America, Africa, Eastern Europe, Asia?
- Have you been vaccinated with BCG vaccine? This is a tuberculosis vaccine given routinely in countries outside the United States.
- Have you been a resident, volunteer or health care worker serving those with increased tuberculosis risk?

- Medical equipment for loan, such as crutches
- Physical examinations required by outside organizations (overseas study, Peace Corps, etc.)
- Health care education, counseling and consultation
- Travel health consult and immunizations available
- Testing and treatment for sexually transmitted infections

MEDICAL RECORDS AND CONFIDENTIALITY

Your medical record is not part of the college academic records system; it remains in the health center and is strictly confidential. No medical information can be released without your written permission, and you may designate what information is to be given and to whom it is to be directed.

Exceptions to the confidentiality rule will be made only in case of a court order, reportable communicable diseases or results of a criminal offense.

Parents may contact the health center with questions and concerns. However, in compliance with the federal Health Insurance Portability and Accountability Act (HIPAA), we are unable to release information regarding their student's health records or health status unless the student has signed a release of information form specifically allowing their parents to have access to their health status or records.

HEALTH AND ACCIDENT INSURANCE

Health and accident insurance is important for all Whitman College students. As an international student, you will be enrolled in the required Lewermark health insurance plan. Exemptions are rare.

The health center is open to all degree-seeking students regardless of the type of health insurance you have.

HEALTH CENTER SERVICES

- Nursing care with licensed staff
- Medical provider available for examination and consultation daily
- Mental health provider
- Simple lab tests (such as strep tests, urinalysis, mono, etc.) available on-site
- Blood draws, which are sent to facilities off-site for lab test results
- O Routine immunizations, including flu shots



Welty Student Health Center

Address 11 Merriam St.

Walla Walla, WA 99362

Phone 509-527-5281

509-527-5295

Fax 509-527-4999

Web whitman.edu/health-center



Whitman College Counseling Center

We are here to assist you with your mental health and psychological wellness. College can be stressful, and we can help you manage that stress so that you can be successful. Our counselors all have Masters or Doctoral degrees and are licensed mental health practitioners in Washington.

COUNSELING CENTER SERVICES

We offer various services free of charge, including individual counseling, couples counseling, group counseling, and one-time consultation sessions. One of our mental health practitioners will talk with you about your concerns and use their education, training, and the information you share to determine how to help you best. Some students will become clients of the counseling center and see an individual counselor, while others may be referred to a group, teletherapy contracted by Whitman College, or a mental health practitioner off-campus. We provide counseling on many topics, including stress, anxiety, depression, relationships, and adjusting to college. If an issue is not within the scope of our experience and specialties (severe psychosis, severe suicidal behavior, advanced eating

disorders, etc.), we will refer to a counselor in Walla Walla, or a student might be able to see their counselor at home through teletherapy in our teletherapy room. As the Walla Walla community is small, please contact us with any questions before coming to Whitman so we can ascertain if you can get the help you require.

CONFIDENTIALITY

The Whitman College Counseling Center ensures confidentiality in keeping with the state of Washington's ethical standards and legal requirements (RCW 70.02.050). The information you share with us will be treated as private and confidential. Your information can be shared with others only if you give written consent/permission, and mental health practitioners may share necessary confidential information as required by law.



Counseling Center

Address 11 Merriam St.

Walla Walla, WA 99362

Phone 509-527-5195

Email counseling@whitman.edu
Web whitman.edu/counseling-c

Web whitman.edu/counseling-center

IN AN EMERGENCY: The Walla Walla Crisis Team can assist Whitman students, on and off campus, with mental health emergencies.

Call **509-524-2999** or **911.**

Mindset Moment

Practice Self-Care. College can be demanding, but don't forget to prioritize your well-being. Make time for activities that recharge your batteries, whether it's exercise, listening to music or spending time with friends.

Whitman College Contact Information

O .	
Academic Resource Center	509-527-5898
Admission	509-527-5176
Athletics	509-527-5921
Bookstore	509-527-5274
Career and Community Engagement Center	509-527-5183
Counseling Center	509-527-5195
Dean of the Faculty	509-527-5398
Dean of Students	
Equity, Compliance & Title IX	509-522-4314
Financial Aid	509-527-5178
Health Center	
Intercultural Center	
International Student Services	509-527-4992
LGBTQIA+ Student Services	
Orientation	509-527-5208
Outdoor Program	
Penrose Library	
Post Office	
President's Office	509-527-5132
Registrar	509-527-5983
Reid Campus Center	
Religious and Spiritual Life	
Residence Life	
Security	509-527-5777
Student Accounts	





Whitman College is located on the traditional Cayuse, Umatilla and Walla Walla homelands. We pay our respect to tribal elders both past and present and extend our respect to all indigenous people today. We honor their stewardship of the land and ecosystem and commit to continuing that important work.

Whitman College has a strong commitment to the principle of nondiscrimination in all its forms. In its admission, educational and employment practices, programs and activities, Whitman College does not discriminate on the basis of race, color, sex (including pregnancy and parenting status), gender, gender identity or expression, genetic information, sexual orientation, religion, age, marital status, national origin, disability, veteran status or any other basis prohibited by the Civil Rights Act of 1964, Title IX of the Educational Amendments of 1972, Section 504 of the Rehabilitation Act of 1973 and applicable federal, state or local laws.